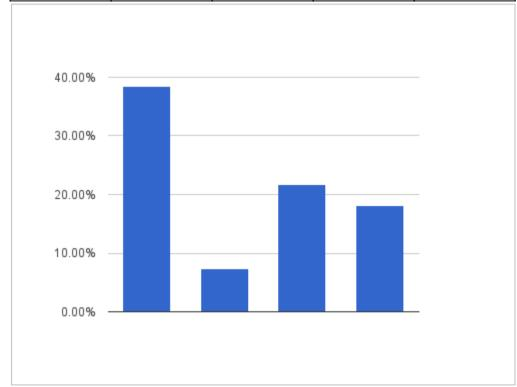
	1/10	Overall Congress Average	
Feed-back ricevuti	1419	4,28	

		GENERAL					
	recent advences in basic science		about the most recent data from	General and Focus onsessions	Clinical Case Discussion sessions	Meet the Professor sessions	
Media	4,41	4,31	4,57	4,41	4,40		4,47
Maximum	5	5	5	5	5		5
Minimum	1	1	1	1	1		1
					TOTAL AVERAGE PER CATEGORY		4,43

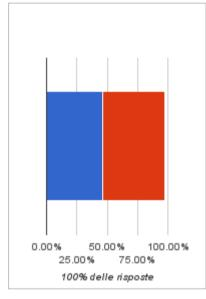
		CONTENT				ORGANIZATION	
	useful and	the presented information was well balanced		the scientific program (of part of it) contained material designed to	rate the facilities and venue for the purposes of	How would you rate the management and organisation of this meeting?	
Media	4,41	4,39	4,12	3,54	3,93	4,28	
Maximum	5	5	5	5	5	5	
Minimum	1	1	1	1	1	1	
		TOTAL AVERAGE PER CATEGORY	4,31	3,54	TOTAL AVERAGE PER CATEGORY	4,11	

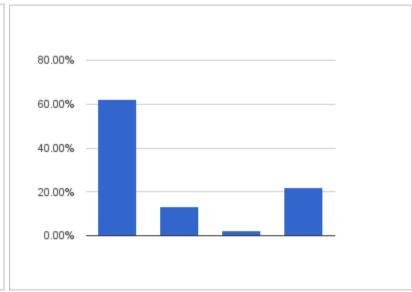
(Andamento inverso, domanda di controllo)

	How did you learn about 13-ICML?					
	Numero di congressisti per categoria					
	Colleague or pharmaceutical representative	Call for abstract e-mail	act Preliminar Program			
Numero di congressisti	546	105	307	256		
Percentuali	38,48%	7,40%	21,63%	18,04%		



	PERSONAL INFORMATION							
	Sex Job							
Male		Female	Hematologist	Oncologist	Radiotherapist	Other		
	660	719	883	189	35		254	
	46,51%	50,67%	62,23%	13,32%	2,47%		21,99%	





INTERESTS							
Lymphoma, clinical	CLL, clinical	Clinical research	Myeloma, clinical	Basic/translation al research	Other		
484	64	83	22	46	676		
35,20%	4,65%	6,04%	1,60%	3,35%	49,16%		

